MOONEER SALEM K6AQ

MACHINE LEARNING AND FREEDV

ABOUT ME

- Been licensed since the early 2000s
 - ▶ KG6AOV was my original callsign
- Currently a software developer at a medical device company
 - Primarily C/C++ with some C# and Python thrown in
- Do open source development in my spare time
 - FreeDV being the biggest so far

WHAT IS DIGITAL VOICE?

- Like livestreaming, but for radio
 - Microcontroller or PC converts your analog voice into 1s and 0s
 - Data is then modulated into a signal that our radios can transmit
- Reverse process happens on RX
 - Device demodulates back to 1s and 0s
 - Sound card produces analog signal to speakers/headset

WHY USE DIGITAL VOICE?

- Less bandwidth than a similar analog signal
 - Many digital voice modes cut this in half or potentially more
 - Smaller bandwidth => higher power density => lower minimum SNR
- Digitization of received signal inherently adds some noise immunity
 - Forward error correction can potentially fix significant issues (with various tradeoffs)

DISADVANTAGES OF DIGITAL VOICE

- Your signal is either Q5 or Q0 ("digital cliff effect")
 - Example: Analog TV vs. ATSC digital TV during DTV transition
- Traditionally didn't sound as good as a 59 FM or SSB signal (for example)
 - "Robotic" quality to the audio
 - Still understandable but could be better

CHALLENGES OF DV ON HF

- ▶ To fit in the available spectrum, we have to drop stuff that's "unnecessary"
 - Very low frequencies (< 500 Hz), frequencies not possible on SSB (> 3-4 kHz)
 - Still need to reconstruct them at the other end
- For specific use cases (e.g. speech), we can simplify even further
 - Sinusoidal speech coding sending just fundamental frequencies and "voicing" data (Codec2)

WHAT DOES FREEDV PROVIDE

- Digital voice optimized for HF band conditions
 - Narrow enough to not annoy other hams:)
 - Better able to handle fading, etc.
- A way to use digital voice with your existing radios
 - If you're already using FT8, you can use FreeDV

FREEDV HISTORY

- Originally a program called FDMDV (mid-2000s)
 - Issues with company that created its codec killed the project
- Codec2 (open source DV library) created by David Rowe VK5DGR in response
 - Multiple different modes available (700-3200bps)
 - Integrated into the FreeDV application

FREEDV ISSUES

- The audio quality wasn't ideal
 - Same "robotic" type sound as DMR, etc.
 - Lower bitrate made the problem worse
 - Some voices sounded worse than others
- For example...

FREEDV ISSUES

- Different modes created for different HF band conditions
 - Adds confusion for the user
 - Most users coalesced around 1-2 modes anyway
- For some, SNR still needed to be fairly high to be able to be decoded

ENTER RADIO AUTOENCODER (RADE)

- Uses voice features (pitch, etc.) to generate PSK signals to send OTA
- Decoder converts back to features that the voice codec can use to generate audio
- Currently uses the FARGAN voice codec (Opus)
 - Theoretically could be used with most similar codecs

HOW DOES RADE SOUND?

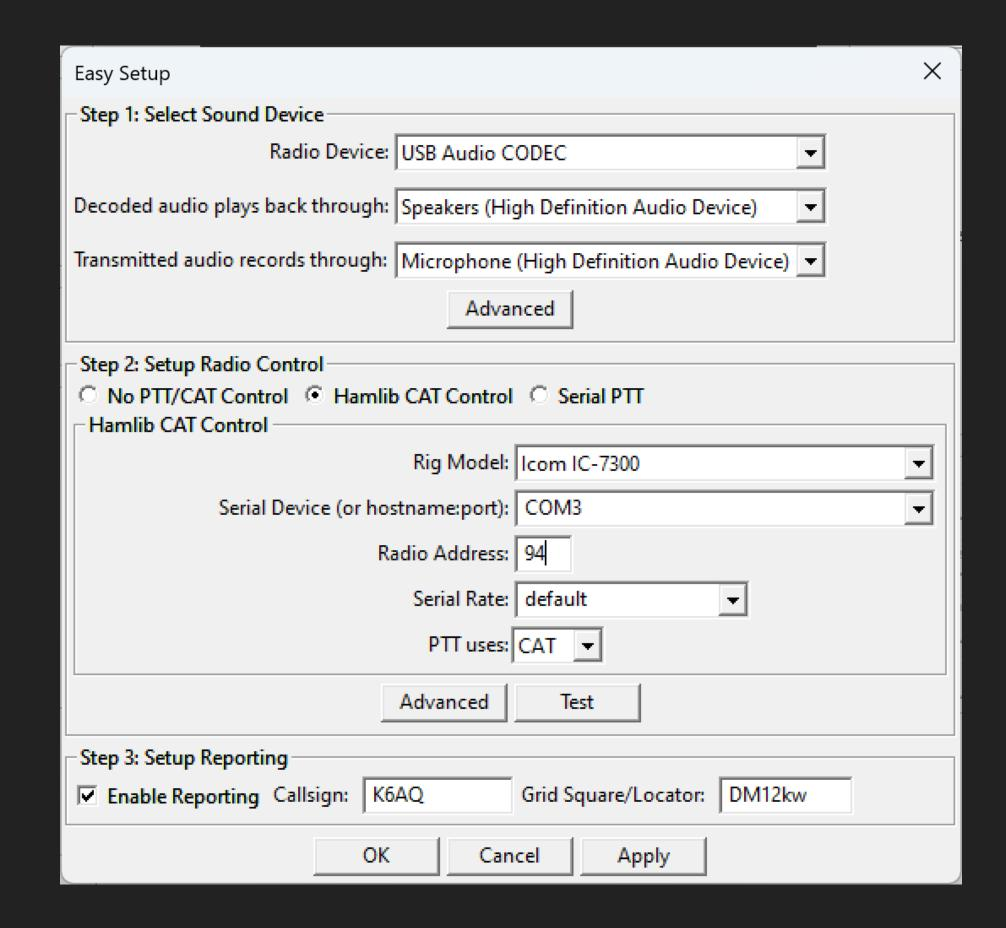
- ▶ RADE vs. SSB (low SNR)
 - SSB signal deep in the noise but RADE 100% intelligible
 - ▶ Test performed June 2024 (https://freedv.org/davids-freedv-update-june-2024/)
 - More tweaks and updates made since then

GETTING ON THE AIR

- FreeDV client application
 - Available at https://freedv.org/
 - Binaries for Windows (32/64 bit) as well as Mac (Intel/ARM)
 - Source code on GitHub
- Requires two sound cards to transmit
 - One of them is likely the same one you use for other digital modes

EASY SETUP

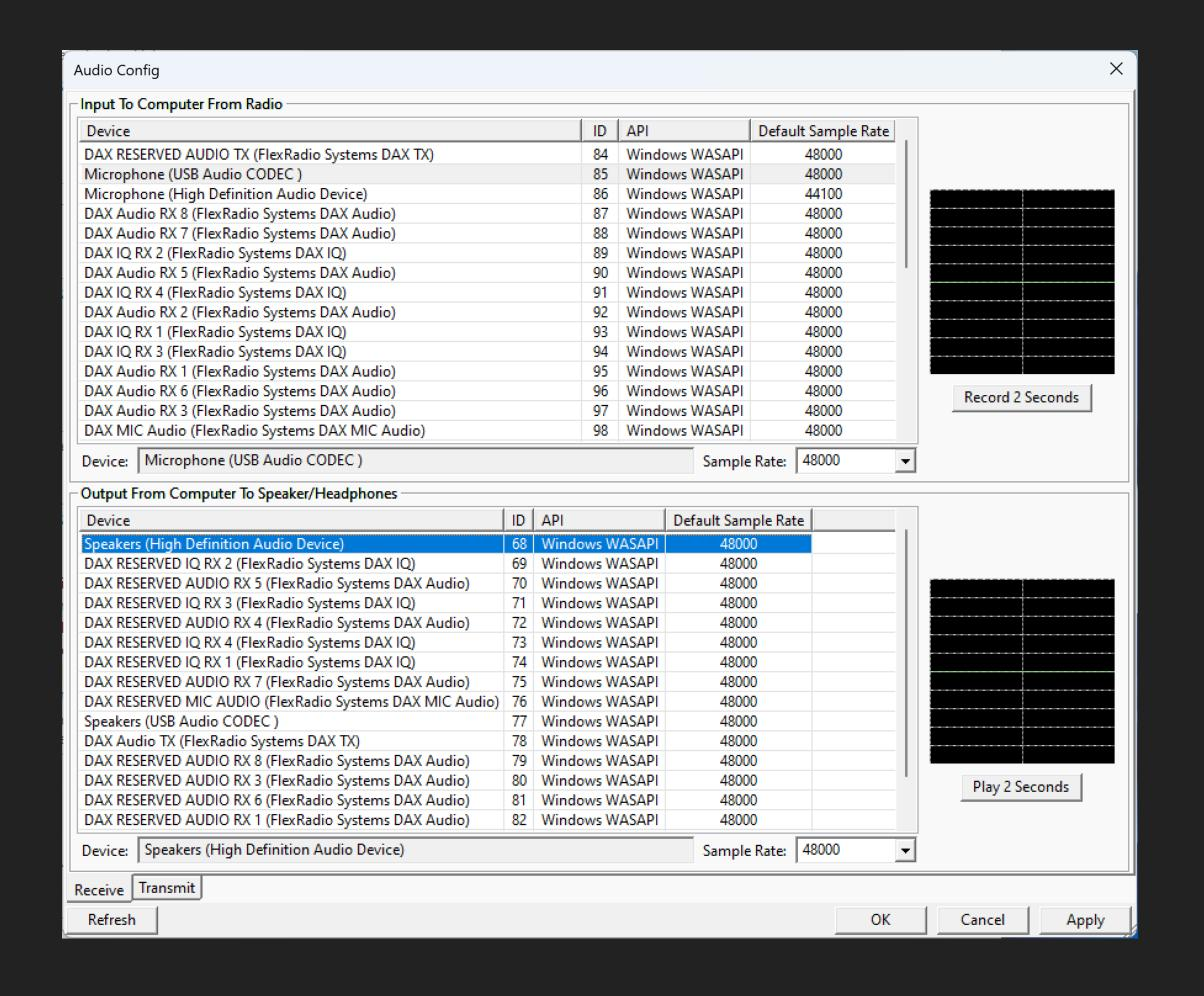
- Appears the first time FreeDV is started
 - Select radio's sound device,
 then your headset
 - Set up your callsign and CAT control as well
 - "Test" button keys radio and emits a constant carrier

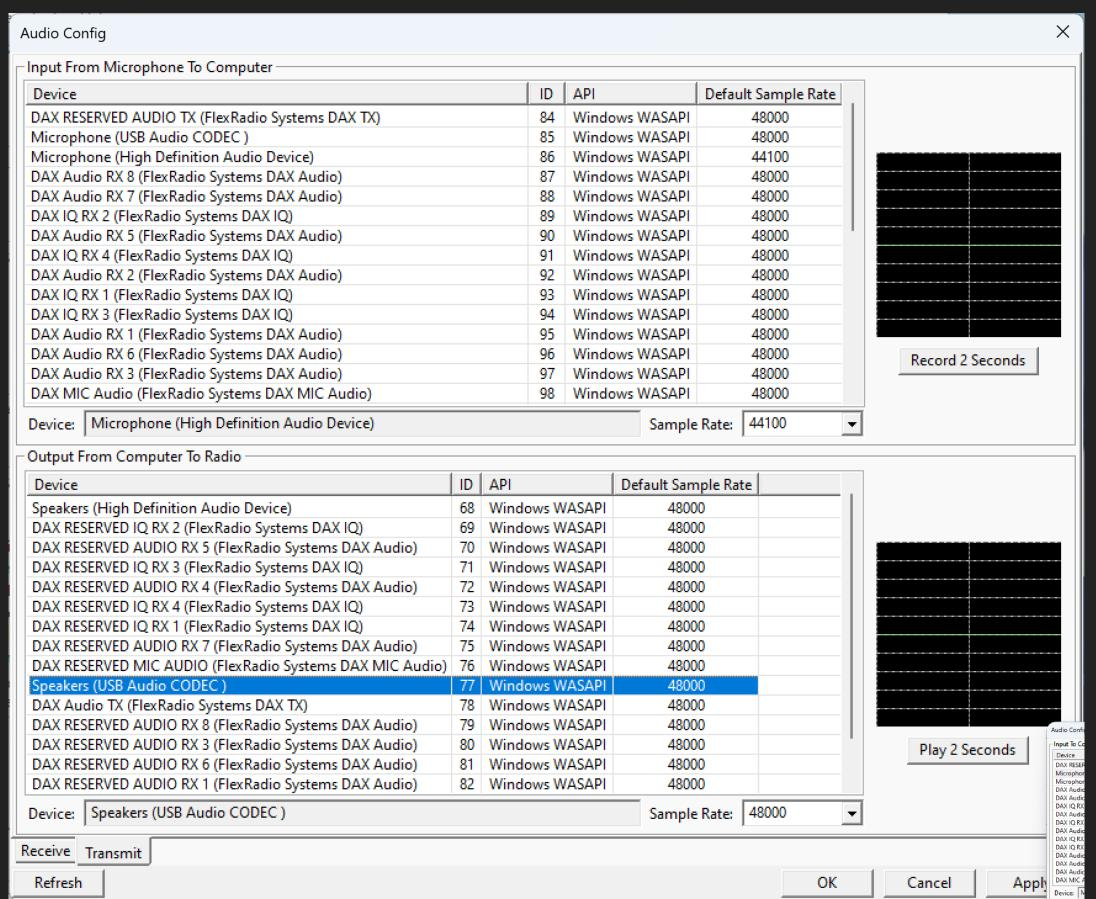


ADVANCED SOUND CARD CONFIGURATION

- May be needed depending on radio setup
 - Example: SDR radios using multiple virtual audio cables
- Tools->Audio Config (or Advanced button in Easy Setup)
 - ▶ Two tabs: Receive and Transmit
 - Typically audio devices are reversed on the Transmit tab

EXAMPLE AUDIO CONFIGURATION

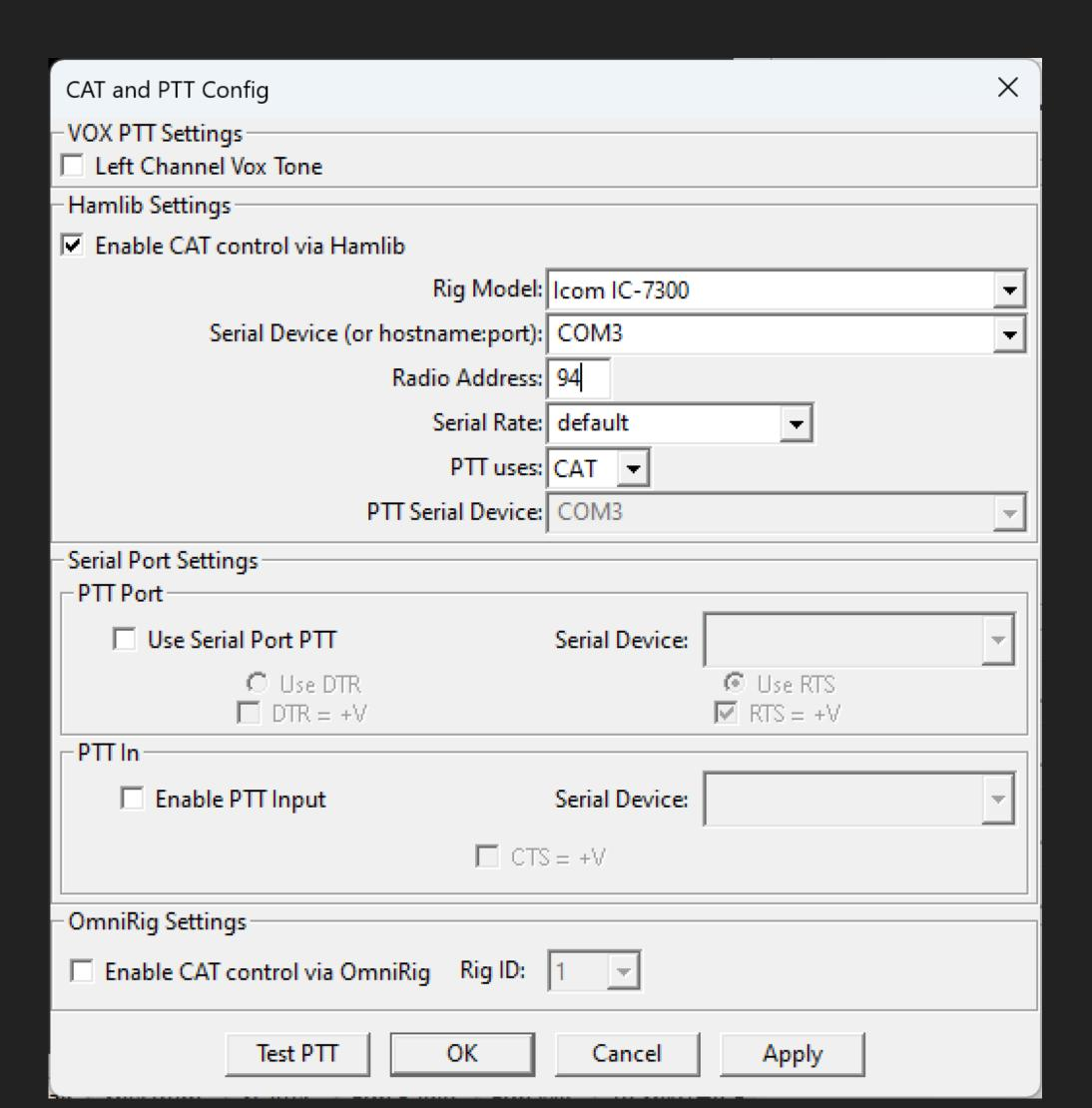




ADVANCED CAT/PTT SETUP

- Tools->CAT and PTT Config (or Advanced button in Easy Setup)
 - Supports all radios that Hamlib and OmniRig do
 - Can also use serial PTT if preferred
 - Supports PTT input as well (e.g. foot switches)

EXAMPLE PTT CONFIGURATION



DRIVE AND AUDIO LEVELS

- Same rules apply as with other digital modes
 - ALC generally should *not* indicate on your radio during TX
 - Use TX Attenuation slider to dial back power output as needed
- Overdriving your microphone reduces audio quality on the other end
 - Use Windows, etc. audio settings to adjust

WHERE CAN IT BE USED

- Standard conventions match analog voice
 - ▶ USB > 10MHz, LSB < 10MHz
- Most activity is on 14.236 MHz +/- QRM
 - > 7.177 MHz, 28.330 MHz also common

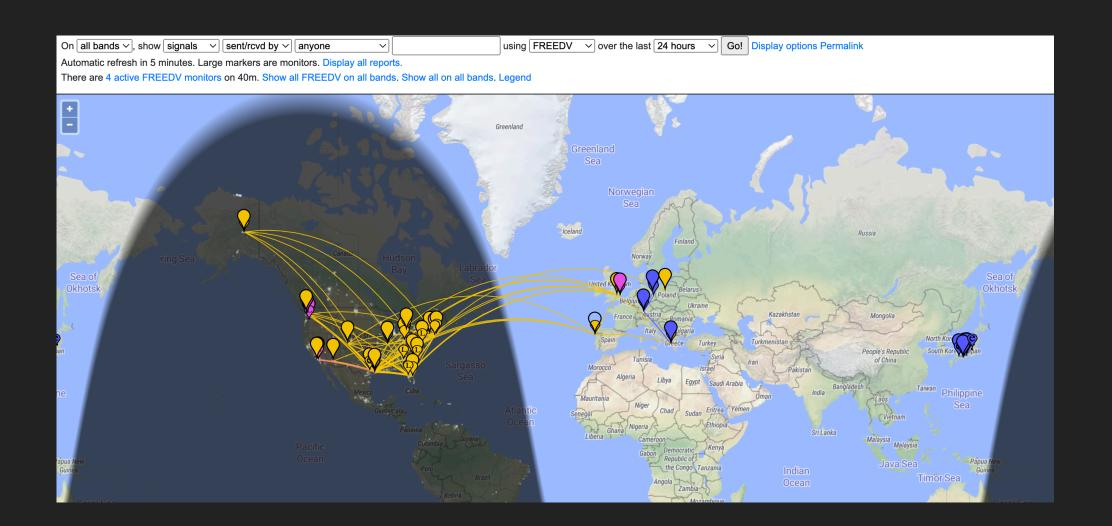
HOW TO FIND CONTACTS

- FreeDV Reporter: https://qso.freedv.org/
 - Live TX/RX status of stations using the FreeDV application
 - Chatroom style interface to allow of live coordination with other users

FreeDV Reporter										
Active Stations Chat (6) Calling Frequencies										
Callsign ^•	Locator	Version **	Frequency	Status 🕶	Transmit Mode	Last TX 🕶	Last RX Callsign	Last RX Mode	SNR 🕶	Last Update 🕶
VK2ZIW	QF56HG	FreeDV 1.9.1	14.2360 MHz	Receiving	700D					10/7/2023 11:34:18 PM
<u>N4YKU</u>	EM79	FreeDV 1.9.2	14.2360 MHz	Receiving	700D					10/10/2023 6:29:24 PM
<u>JA3JHG</u>	PM85AC	FreeDV 1.9.1	10.1470 MHz	Receiving	700E	10/10/2023 11:26:58 PM				10/11/2023 12:07:22 AM

HOW TO FIND CONTACTS

- PSK Reporter
 - Map based view of who can decode your signal
 - Good for determining propagation



HOW TO FIND CONTACTS

- FreeDV Activity Day
 - Third weekend of every month (both Saturday and Sunday)
 - ▶ 12AM Pacific (0700Z) 11:59PM Pacific (0659Z)
 - Not a contest! Just a time for people to get together on the air

NEXT STEPS

- Integration with radios
 - External devices currently allow integration with Flex and Icom radios over Wi-Fi (with modes other than RADE)
 - Full integration improves ease of use-no need to configure anything or keep track of additional hardware
- Radio manufacturer or have connections to one? Reach out after the talk:)

THANK YOU!

- Contact me anytime with questions
 - Email: mooneer@gmail.com
 - FreeDV booth: Building 1, #1909
 - Discord (Scan QR code to join or visit link from freedv.org)



